The L-024 is a line (mains) voltage, fully sealed, brass fixture for backlighting illumination of Beachside's decorative sconces.

Construction All brass components.

Lenses Tempered, frosted glass. Cylinders are borosilicate, 4.8mm

thick. Flat glass end caps are translucent soda lime, siliconed

in place and capped with brass edge rings.

Mounting Brass canopy mounts onto standard recessed 4" round bell-

type junction box with hole spacing at 3.5" on-center (supplied by others). Universal crossbar can be used for bell-type j-box

with hole spacing at 2.75" on-center (supplied).

Voltage 120V or 230V

G9 base • LED • (2) lamps supplied Lamps (2x)

> 3 Watt AMBER, 598nm (69 lm) 3W-A-G9

4 Watt Warm White, 2700K (636 lm) 4W-G9-27

4 Watt Warm White, 3000K (636 lm) 4W-G9-30

Mounting Single-gang rectangular brass canopy (sub-__SGCM **Accessories**

SQ-3.5 3.5" (9cm) Small square brass canopy sub-

stitution. For 3.0-3.5" round or octagonal recessed box with screw spacing at 2.75" on

center.

4.75" (12.1cm) Square brass canopy sub-__SQ

stitution.

Copper Curved, Bird of Paradise design BOP-12x6

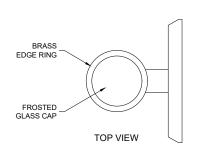
LAU-12x6 Curved, Laua'e fern PLM-12x6 Curved, Palm tree

WAA-12x6 Curved Hawaiian canoe S-BAMBOO Rectangular, Bamboo

S-BAN-BOP Rectangular, Banana/Bird of Paradise

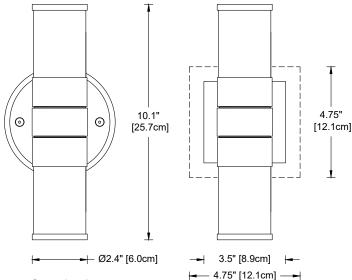
Custom sizes available for curved (handmade) sconces.

Finish: Unfinished is standard; no specification required. The fixture will weather to a natural patina. The patina process is natural with brass and copper. Rate of patina and eventual color is dependent upon climate and proximity to the ocean. Thus, Beachside does not guarantee any specific appearance.





Longer brass sections and brass end rings were added to the design in 2018

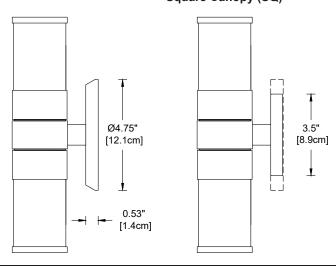


Standard **Round Canopy**

→ 3.7" [9.4cm] →

Small Square Canopy (SQ-3.5)

Dashed lines show 4.75" Square Canopy (SQ)





Sconces

10 year fixture warranty

